

"Your Solutions Partner"

Specifications

F.O.B. Sedalia, Missouri 65301



OPTIONS:

- 3-phase wiring
- 1000 watt elements
- Stainless steel heat compartment liner -

FMOD-SS-LINER

- Stainless steel cutting board in lieu of poly
- Hardwood cutting board in lieu of poly
- Drop type brackets for cutting board
- Casters **EPXXX**
- Stainless steel feet **SS-FEET**
- Serving shelves 656-xS/656-460-xS/956-xS/956-

460-xS

- Glass display shelves - 98x
- Shelves/Carving boards 441-xS/442-xS/445-xS
- Buffet shelves 63x/73xFL/73xBL/73xHT/83x/

93xFL/83xBL/93xHT

- Adapter plates 31, 32, 33
- Insets/Inset Covers **521**, **522**, **523**
- Telescope covers **546, 548**Tubular tray slides **3BTS-FX-x/HD-x**
- Spillage pans 576, 676

AGENCY LISTINGS:





DUKE MANUFACTURING CO. 2305 N. Broadway St. Louis. MO 63102

800.735.3853 Toll Free 314.231.1130 In Missouri 314.231.5074 Fax www.dukemfg.com

Approval Stamp(s):							
PROJECT INFO	PMATION:						
PROJECT:							
ITEM:							

MODEL:

QUANTITY:

Aerohot Steamtables **Hot Food Units - Electric**

E302 2 top openings E303 3 top openings E304 4 top openings E305 5 top openings

TOP:

- 20 gauge, 300 Series stainless steel
- Die-stamped openings 12" x 20"
- Poly carving board 7"W x 1/2" thick with 18 gauge stainless steel support base and die-stamped brackets

HEAT COMPARTMENTS:

- Each with die-formed 8" deep galvanized liner
- Insulated with 1" thick fiberglass or equal, all four sides and bottom
- Single phase standard

BODY, UNDERSHELF AND LEGS:

- 20 gauge, 430 Series stainless steel body
- 18 gauge, 430 Series stainless steel undershelf
- 430 Series stainless steel tubular legs with adjustable plastic feet

ELECTRICAL INFORMATION:

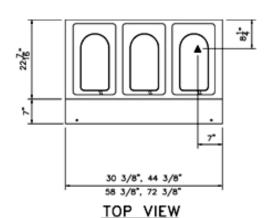
- 500 or 750 watt dome-type element for each compartment
- Wired to operate on 120, 208 or 240 volt
- Single or three phase
- AC current
- Each section with infinite switch
- Permanently wired, 6' long cord with plug provided

SHORT FORM SPECIFICATIONS:

Duke Aerohot Steamtables - Hot Food - Electric. Top shall be 20 gauge, 300 Series stainless steel, with body, undershelf and legs formed of heavy gauge 430 Series stainless steel. Top to have die-stamped openings measuring 12-1/16" x 20-1/16", with 8" deep galvanized liner. Each compartment to be insulated on all four sides and bottom with 1" thick fiberglass or equal, having thermal conductivity of 0.27 or less, with single phase standard. Each compartment to have 500 or 750 watt dome-type element fitted inside, above warming compartment. Wired to operate on 120, 208 or 240 volt, single or 3-phase. AC current, as ordered. Each section to be controlled by infinite switch. Permanently wired, 6' long cord with plug provided. Units to be furnished with poly carbonate carving board measuring 7" x 1/2" thick with 18 gauge stainless steel support base and die-stamped brackets. Portable units to have NSF listed casters, 5" diameter, rubber, swivel-type, two with locks, all non-marking tires, with 9"L pusher bar attached to end panel on operator's

"P" - prefix on model number denotes portable unit.

Gerohot



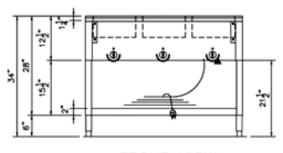
AEROHOT STEAMTABLES HOT FOOD UNITS - ELECTRIC

□ *E302* 2 top openings
□ *E303* 3 top openings
□ *E304* 4 top openings
□ *E305* 5 top openings

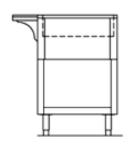
LEGEND

▲ - ELECTRICAL CONNECTION

"**P**" = prefix on model number denotes portable unit



FRONT VIEW



RIGHT SIDE VIEW

Freight Class: 85

DIMENSIONS:

	Length		Width		Height		Top	Cube	Weight	
Model	in.	cm	in.	cm	in.	cm	Openings	ft. crated	lbs.	kg
E302/EP302	30-3/8	77.2	22-7/16	57.1	34	86.4	2	23.4	81/90	36.8/40.9
E303/EP303	44-3/8	112.8	22-7/16	57.1	34	86.4	3	32.5	107/114	48.6/51.8
E304/EP304	58-3/8	148.3	22-7/16	57.1	34	86.4	4	41.5	138/144	62.7/65.5
E305/EP305	72-3/8	183.9	22-7/16	57.1	34	86.4	5	50.5	165/172	75.0/78.2

ELECTRICAL SPECIFICATIONS:

Madal	120 Volt - 500 watt elements			208 Volt - 750 watt elements			240 Volt - 750 watt elements		
Model	Watts	Amps	NEMA	Watts	Amps	NEMA	Watts	Amps	NEMA
E302/EP302	1000	8.3	5-15	1500	7.2	6-20	1500	6.3	6-20
E303/EP303	1500	12.5	5-15	2250	10.8	6-20	2250	9.4	6-20
E304/EP304	2000	16.7	L5-30	3000	14.4	6-20	3000	12.5	6-20
E305/EP305	2500	20.8	L5-30	3750	18.0	L6-30	3750	15.6	6-20

Cord and NEMA plug included.



DUKE MANUFACTURING CO. 2305 N. Broadway St. Louis, MO 63102

800.735.3853 Toll Free 314.231.1130 In Missouri 314.231.5074 Fax www.dukemfg.com

01/07